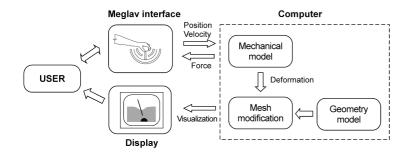

Interactive simulation of needle insertion using a magnetic levitation haptic interface

Bing Wu, Hanns Tappeiner, Roberta Klatzky, George Stetten & Ralph Hollis

This demonstration presents an interactive simulation of virtual needle insertion into soft tissue. The simulation is developed around a 6-DOF magnetic levitation haptic interface. It provides users haptic feedback of virtual needle insertion at an updating rate of 1 kHz and visual feedback at 60 Hz.

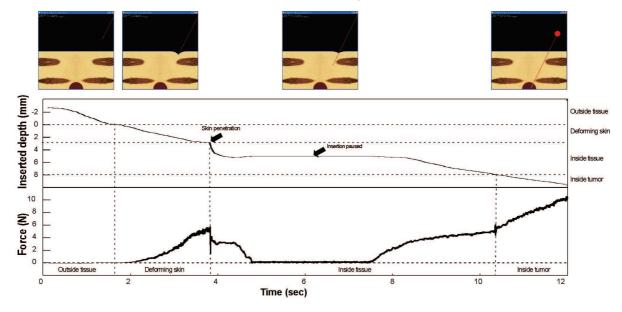


Schematic diagram of the system



Haptic-visual workstation

Haptic and visual feedback during a virtual needle insertion



Ongoing and future work

FEA modeling of needle bending and insertion. Implementation of 5-DOF manipulation and 3D stereo visualization Experiments to evaluate the phenomenological validity of the simulation.

ACKNOWLEDGMENT: This work was supported by a grant to B. Wu from the NIH (1K99EB008710-01A1).





